

UTA Future of Light Rail Study

Stakeholder Meeting

In Association With:

HDR • Fehr & Peers • Avenue Consultants

UTA Contract 19-03139TP

November 12, 2020

Presentation Agenda



- Span of Service How Can We Improve Span of Service Flexibility?
- Fleet What Are the Key Considerations in Fleet Replacement?
- Current Operations What Are the Significant Challenges to Reliable Service?
- Future Baseline How Will 650 South and Airport Station Relocations Affect Service?
- Future Scenarios Which Operating Changes and Capital Investments Provide the Greatest Service Improvements?



Span of Service – How Can We Improve Span of Service Flexibility?



Why Does Span of Service Matter?

- Early and late shift workers including medical personnel, airport workers, warehouse, and service industry jobs
- Flexibility and assured returns from entertainment or sporting events
- Latest trains to downtown leave before 10:30 p.m., latest trains from downtown leave before 11:15 p.m.

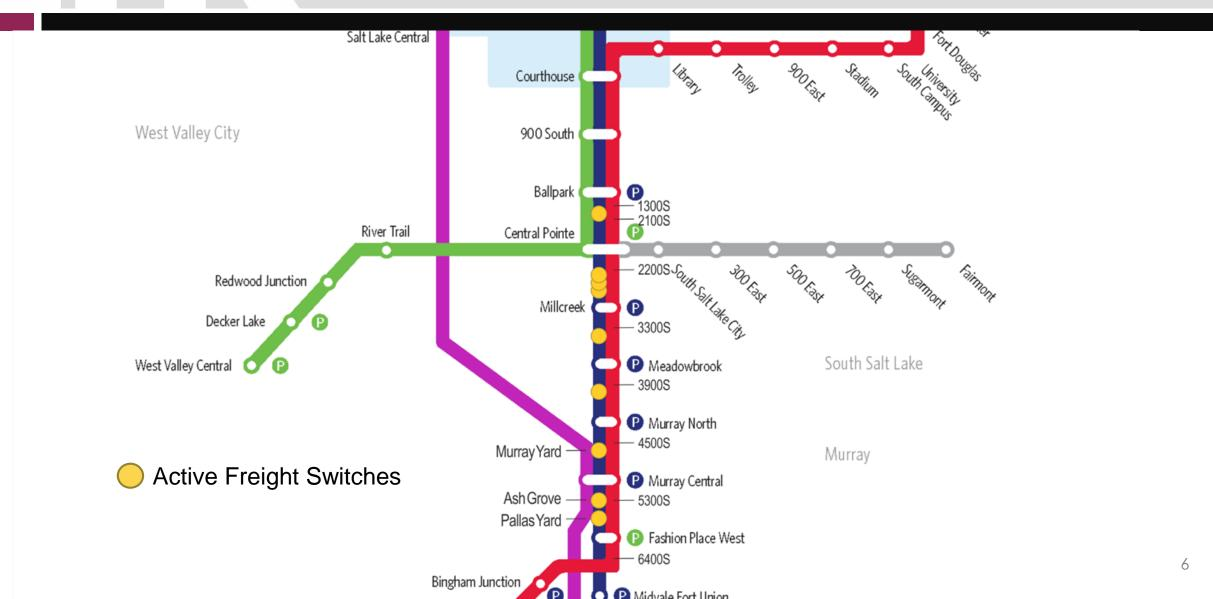


Why Is TRAX Span of Service Constrained?

- UTA acquired the TRAX rights of way subject to time-based separation agreements with freight railroads
 - Green/Red/Blue Trunk Line 1700 S to 6400 S
 - Red Line Fashion Place W to 5600 W Old Bingham Highway Station
- FRA requires time-based separation for LRT vehicles operating on freight lines that do not meet crash ("buff") strength and many other FRA regulatory requirements



TRAX Span of Service Constraints – North-South Line Active Freight Switches



TRAX Span of Service Constraints – North-South Line Freight Activity



- UTA provided 106 days of freight dispatch data from late 2019 and early 2020:
 - Freight operated on the North-South Trunk Line only 22 out of the 106 days generally Mondays and Wednesdays
 - The freight railroad has a 5-hour window but:
 - Minimum time: 0:35
 - Average time: 1:54
 - Maximum time: 3:24



TRAX Span of Service Constraints – Red Line Freight Activity

- 170 freight trains on Red Line during this 106-day time period – generally 2 trains per weeknight
 - Freight customers -- Interstate Brick, Butterfield Lumber, BMC, SME Steel, and Frito-Lay
 - Access to two spurs -- Bagley and Garfield
 - Savage, Bingham and Garfield Railroads
 - Garfield provides access to Kennecott Copper
 - Garfield Spur can have two different trains (operated by separate companies) at the same time



How Can These Span of Service Constraints Be Eliminated?

FUTURE OF LIGHT RAIL STUDY

"Buy out" of all freight customers on a line

AND

Pay the shortline railroad for loss of income and forced abandonment of investments such as sidings and yards


AND

Petition for formal abandonment of the line and obtain approval by the Surface Transportation Board

OR

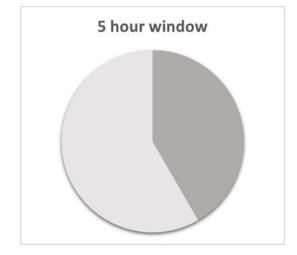
Construct a rerouted light rail line with the existing line reverting to full-time freight operation

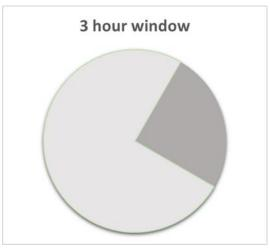




TRAX Span of Service – Recommended Paths Forward

- Focus on North-South Trunk Line
- Negotiate to reduce North-South Line freight window from 5 hours to 3 hours
 - Red, Blue & Green Line light rail service could operate later and potentially start earlier
 - May impact TRAX maintenance efficiencies in non-temporally separated segments
- The freight carrier will expect to be compensated for any such renegotiation
- Provides opportunity for reinforcing the role of TRAX in regional transportation by serving third shift jobs and late-night entertainment







Fleet – What Are the Key Considerations in Fleet Replacement?



TRAX Fleet Plan - Current Fleet Age and Composition



Car Type	Quantity	Placed in Service Age		Maximum Speed (MPH)	Service
SD100*	23	1999	21	55	Blue Line
SD160*	17	2001	19	65	Blue Line
S70	74	2011	9	65	Red/Green Lines
S70 Streetcar	3	2011	9	65**	S Line



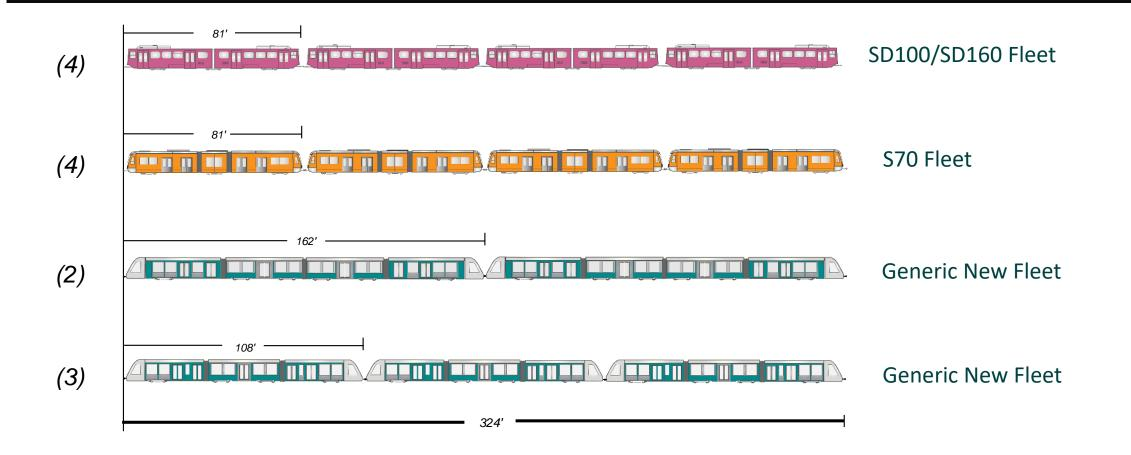
* Requires High Blocks

**Maximum operating speeds are lower



UTA Equivalent Train Consists – Maximum Length Train (324')





Longer LRV's – Peer Examples

FUTURE OF LIGHT RAIL STUDY

Edinburgh

Dallas



Toronto



Melbourne Australia



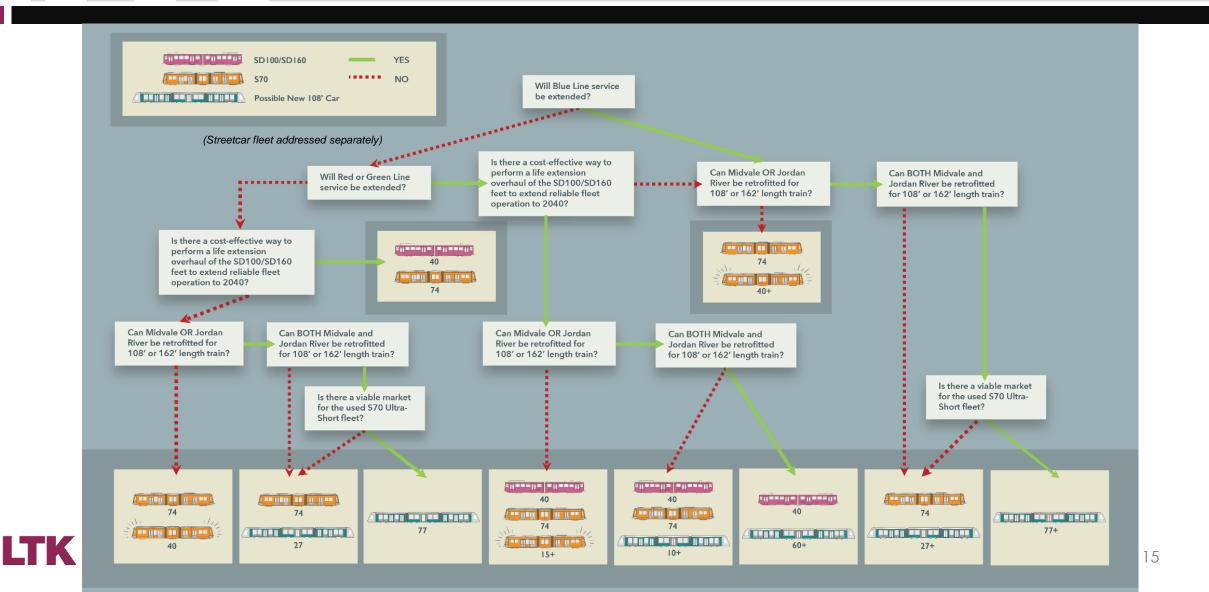
NJ Transit



Ottawa



Fleet Plan Decision Tree



TRAX Light Rail Fleet Recommended Path Forward

FUTURE OF LIGHT RAIL STUDY

- Replace original fleet with new low floor cars in 2029-31, remove high blocks
- Consider longer car length
 - Combine to match existing platforms
 - Fewer cars needed to deliver equivalent capacity
- Options to support potential service expansions



Typical TRAX High Block for Level Boarding

TRAX Streetcar Fleet

- UTA's current Streetcars
 - 20+ years of life remaining
 - Not designed for tight curves
- Future projects in the street
- Other models are available
 - Better tight curve support
 - USA CAF, Brookville, Stadler
 - European designs



Detroit (Brookville)





FUTURE OF LIGHT

RAIL STUDY

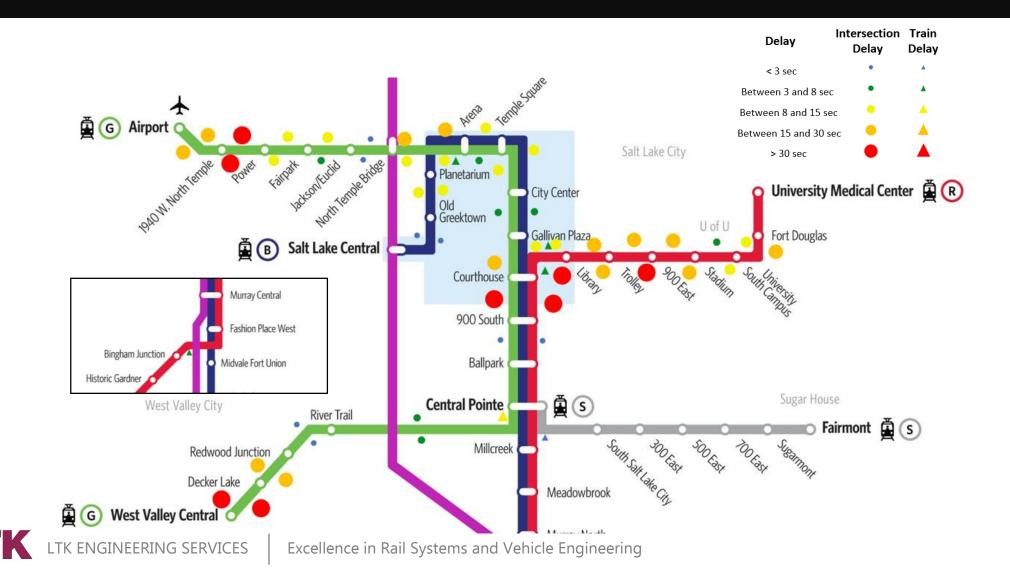
UTA Sugar House Streetcar (Siemens Super Short S70)



Current Operations – What Are the Significant Challenges to Reliable Service?



Operations – Locations of Delay in TrainOps Simulation Model



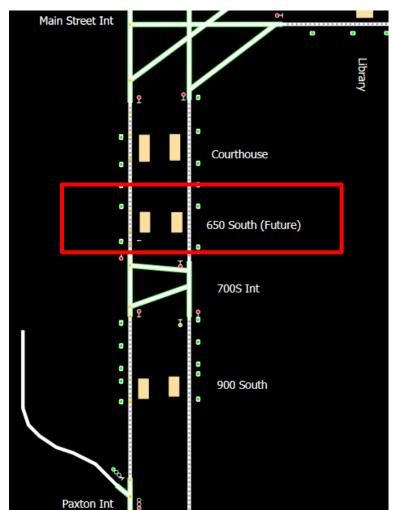


Future Baseline – How Will 650 South and Airport Station Relocations Affect Service?

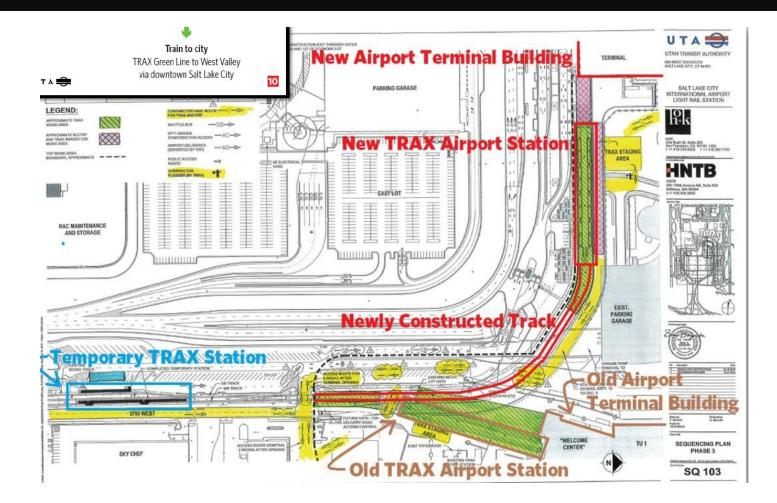


Future Station – 650 South

- Requires 1 minute of additional schedule time in each direction
- Potential to boost ridership by collocating with planned development



Future Station – Relocated Airport Station



Future Terminal Turn Times

FUTURE OF LIGHT RAIL STUDY

SLC	Medical Center	Airport		SLC	Medical Center	Airport
11 min	9 min	15 min	Start the Blue & Red trains 1 minute earlier and the Green trains 2 minutes earlier in the SB direction	10 min	8 min	13 min
7 min Draper	6 min Daybreak Parkway	11 min WV Central		7 min Draper	6 min Daybreak Parkway	11 min WV Central

LTK ENGINEERING SERVICES Excellence in Rail Systems and Vehicle Engineering

Percent of Trains Arriving Within 5 Minutes of Schedule (All Stations)

	Baseline (%)	Future Baseline – 650 S (%)	Future Baseline – 650 S and Airport (%)
Blue Line	94.7 %	95.8%	96.0 %
Red Line	92.0 %	86.5 %	89.1 %
Green Line	86.4%	91.1%	92.6 %
Combined	91.5%	91.0%	92.5%

Target is 95% on each TRAX line



Future Scenarios – Which Operating Changes and Capital Investments Provide the Greatest Service Improvements?



Future Build – Scenario 1 – Increase TSP

- Increase TSP Transit Signal Priority
- Built off Future Baseline Model which includes 650 South Station and the New Airport Station
- Intersection Priority Changes at 2 Levels:
 - Locations likely to be acceptable based on traffic engineering professional judgment
 - "UTA Priority" intersections which may required additional engineering analysis



Intersection Priorities – UTA Assessment of Priority

Signal ID	Intersection	Agency	Priority	Weekday Signal Operation	Potential for Additional Priority Based on Initial Review	UTA Assessment of Priority	Notes
				(Airport to North Templ		i i i	
1213	2400 W & North Temple	SLC	Enabled	Free	Medium		
7086	Redwood Rd & North Temple	UDOT	Disabled	Coordinated	High	High	
		Blue	e Line (Salt	Lake Central to North Te	mple & 400) W)	
1178	300 S & 600 W	SLC	Enabled	Free	Medium		
1177	200 S & 600 W	SLC	Enabled	Free	Low	High	90 deg. turn location where TRAX was originally served after every traffic phase.
		Blue and	Green Lines	s (North Temple & 400 V	/ to 400 S &	Main St)	
7126	300 W & South Temple	UDOT	Enabled	Coordinated	Low	Medium	Change to UTA High Priority if Orange Line service is implemented
7243	400 S & Main St	UDOT	Enabled	Peer-to-Peer	Low	High	May not be an issue of traffic signal controller but rather better connectivity between ATMS and Main Street Interlocking calls

Intersection Priorities – UTA Assessment of Priority

Signal ID	Intersection	Agency	Priority	Weekday Signal Operation	Potential for Additional Priority Based on Initial Review	UTA Assessment of Priority	Notes
		Red	Line (Unive	rsity Medical Center to 4	00 S & Mai	n St)	
7224	500 S & 1300 E	UDOT	Enabled	Coordinated (AM/PM) Free (Off-peak)	Medium		
7253	500 S & 1100 E	UDOT	Enabled	Free	Medium		
7250	400 S & 900 E	UDOT	Enabled	Coordinated	Low	High	
7180	400 S & 700 E	UDOT	Enabled	Coordinated	Low	High	
		Blue, (Green and I	Red Lines (400 S to Centr	al Pointe St	ation)	
7252	500 S & Main St	UDOT	Enabled	Coordinated	Medium		
7255	600 S & Main St	UDOT	Enabled	Coordinated	Medium		
1045	700 S & Main St	SLC	Enabled	Free	Low	High	90 deg. turn location where TRAX was originally served after every traffic phase.
1027	700 S & 200 W	SLC	Enabled	Free	Low	High	90 deg. turn location where TRAX was originally served after every traffic phase.

Intersection Priorities – UTA Assessment of Priority

Signal ID	Intersection	Agency	Priority	Weekday Signal Operation	Potential for Additional Priority Based on Initial Review	UTA Assessment of Priority	Notes
		Green Lin	e (Central I	Pointe Station to West V	alley Centra	l Station)	
4525	2320 S & 1070 W	WVC	Enabled	Free	High		
4526	2455 S & 1070 W	WVC	Enabled	Free	High		
4528	2770 S & 1935 W	WVC	Enabled	Free	High		
4529	2900 S & 1935 W	WVC	Enabled	Free	High		
4530	3025 S & 2210 W	WVC	Enabled	Free	High		
4522	3100 S & 2210 W	WVC	Enabled	Free	High		
4502	3100 S & 2700 W	WVC	Enabled	Free	High		
4533	3360 S & 2700 W	WVC	Enabled	Free	High		
7287	3500 S & 2700 W	UDOT	Enabled	Coordinated	High	High	

Results – Scenario 1



Percent of Trains Arriving Within 5 Minutes of Schedule (All Stations)

	Baseline	Future Baseline	Future Build Scenario 1 (Intersection Priority)
Blue Line	94.7 %	96.0 %	97.1%
Red Line	92.0 %	89.1 %	91.6%
Green Line	86.4%	92.6 %	97.2 %
Combined	91.5%	92.5%	95.0%

Additional Possible Operating Changes

FUTURE OF LIGHT RAIL STUDY

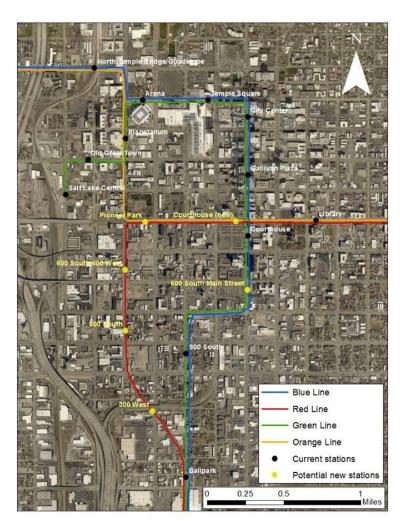
Trunk Line

- Increase speed where possible
- Improve frequency from 15 minutes to every 12 minutes on all three lines
 - Likely requires capital investment
- Implement new Orange Line from the University to the Airport



Additional Possible Capital Investments

- Siding track near Central Pointe helps operations to support failures/staging for special events
- Implement Granary District improvements along 400 S and 400 W – service routing TBD
- University Research Park terminus served by new Orange Line or existing Red Line



FUTURE OF LIGHT

RAIL STUDY

Discussion

LTK Engineering Services

A Tradition of Excellence

Discussion



- What have we not mentioned but should consider in the Study?
- What is the most important existing system service attribute for increasing ridership?
 - Better passenger amenities
 - Better passenger sense of security
 - Better multimodal connections
 - Faster travel times
 - More reliable service
 - More service with less waiting time

